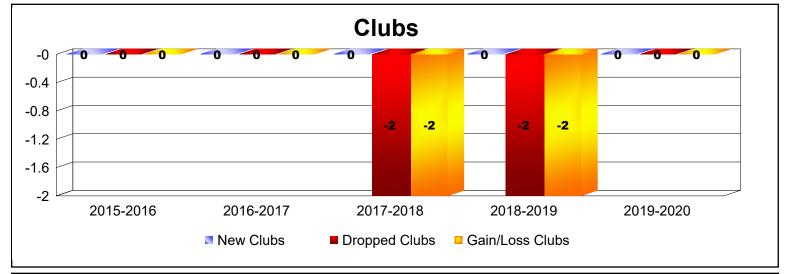
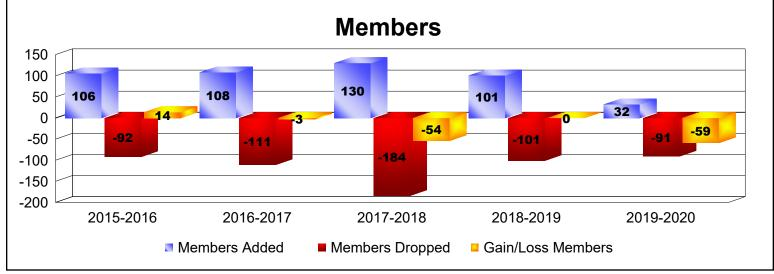
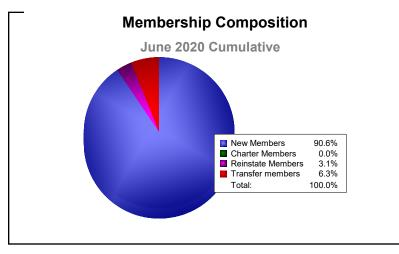
District 14 L

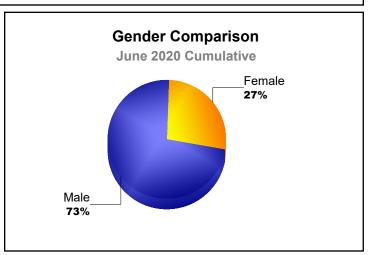
As of June 2020 Cumulative

Year	New Clubs	Dropped Clubs	Gain/ Loss Clubs	New Members	Charter Members	Reinstate Members	Transfer Members	Total Member Added	Total Members Dropped	Gain/ Loss Members
2015-2016	0	0	0	86	0	17	3	106	-92	14
2016-2017	0	0	0	101	0	5	2	108	-111	-3
2017-2018	0	-2	-2	112	1	5	12	130	-184	-54
2018-2019	0	-2	-2	95	0	2	4	101	-101	0
2019-2020	0	0	0	29	0	1	2	32	-91	-59
Average	0	-1	-1	85	0	6	5	95	-116	-20









MBR0065 Page 1 of 1 7/7/2020 3:49:03AM